





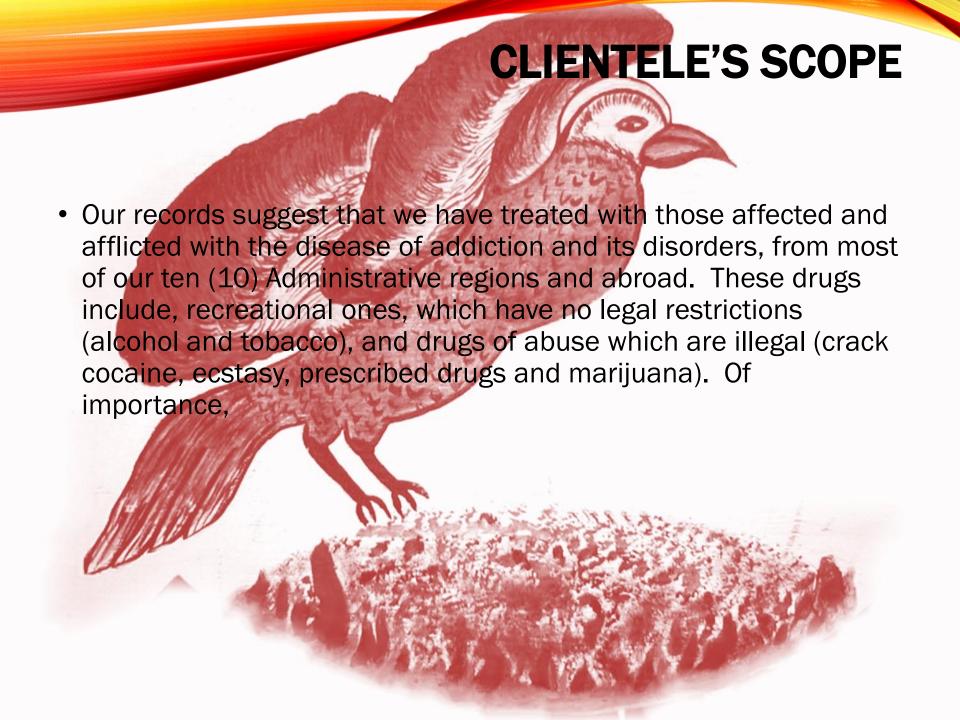
• TO DECREASE DRUG DEMAND IN GUYANA.

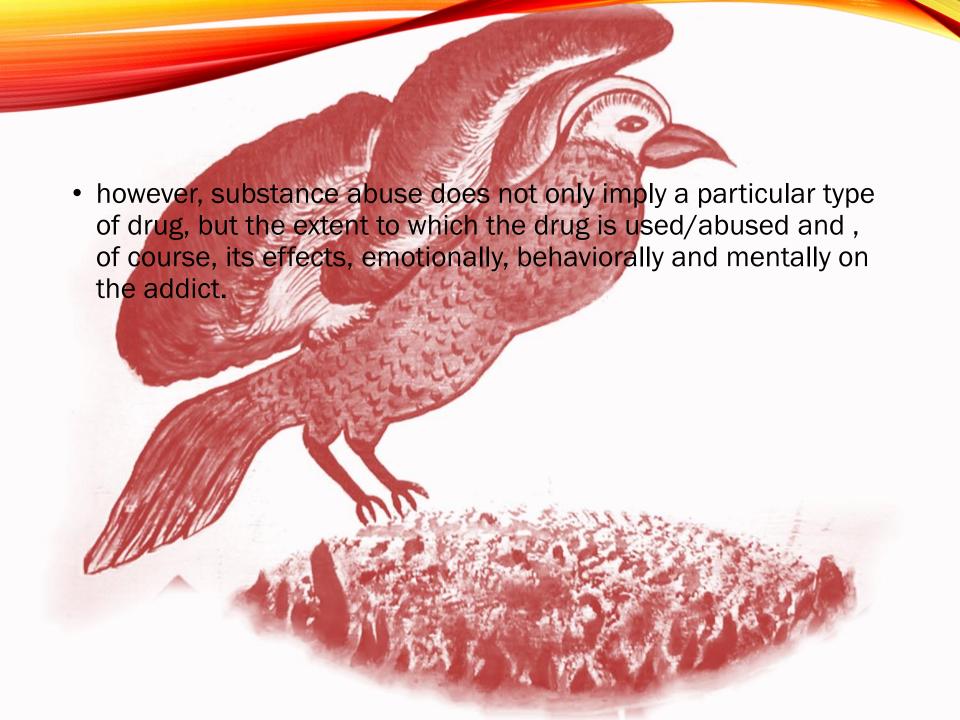
• TO ASSIST IN THE DEVELOPMENT OF THE QUALITY OF LIFE IN BOTH PHASES OF THE **PROGRAM**

• TO ENABLE THE INDIVIDUAL TO BE REINTEGRATED

GUIDING PRINCIPLES

- Preventing the use of drugs and at reducing the adverse consequences of drug abuse.
- Provide for and encourage active and coordinated participation of individuals at a community level, both generally and in situations of risk, or, relatively large addict populations (outreach).
- Be sensitive to both culture and gender...



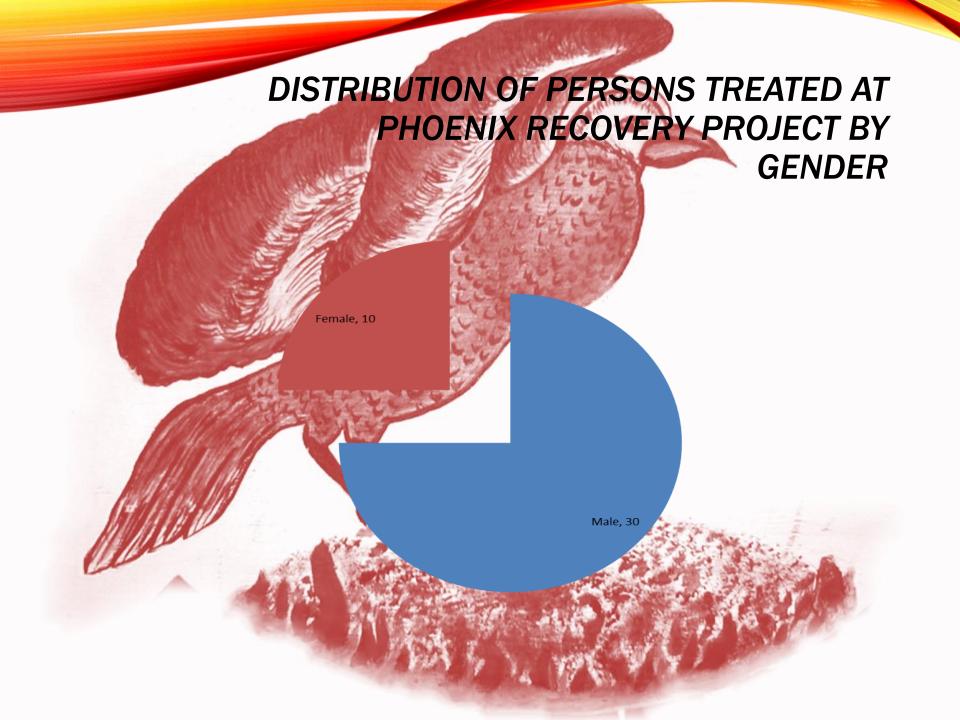












NUMBER OF PERSONS TREATED FOR ALCOHOL AND DRUG RELATED PROBLEMS, JAN. 1 TO DEC. 31, 2014

| | # of cases attending specialised treatment facilities officially for problems derived from the consumption of alcohol and other drugs during the years | | | | | | |
|--------------------------|--|------------------|----------------|----------------|------------------|---|-----------------------|
| | Male | | | Female | | | |
| Type of Drug | ≤ 18 years old | 19 -25 years old | > 25 years old | ≤ 18 years old | 19 -25 years old | | # of Cases Treated |
| Crack | 1 | 3 | 17 | 0 | 0 | 2 | 23 |
| Marijuana (Cannabis) | 0 | 2 | 3 | 1 | 1 | 2 | 9 |
| Alcohol | 0 | 0 | 3 | 0 | 1 | 3 | 7 |
| Prescribed Drugs | 0 | | 0 | 0 | 0 | 0 | 1 |
| Total # of Cases Treated | 1 | 6 | 23 | M. Comment | 2 | 7 | 40 |

DISTRIBUTION OF PERSONS TREATED BY PHOENIX RECOVERY PROJECT SUBSTANCE ABUSE BY TYPE OF DRUGS, JAN. 1 TO DEC. 31, 2014

