The Link Between the DIN and Academia: The Grenada Experience


Cecilia Hegamin-Younger, PhD
St. George's University
Department of Public Health and Preventive Medicine
Grenada,



Our Role

- Provide technical support
- Respond to needs
- Provide evidence for to:
 - ¿ Evaluate initiatives
 - ; Develop policy
 - Track trends








- Profiled people arrested for drug offenses
- Associated economic indicators and drug arrests
- Conducted a historical account of drug arrests and activity over the past decade
- Evaluated the impact of VAT on alcohol consumption
- Associated of parental closeness and initiation of alcohol consumption
- Examined alcohol advertisements on the age of first drink
- Reviewed the health risk-behaviors



Profile Drug Arrests

- 1998-2008 GRENDIN Statistical Indicators
- Results
 - ; 95% males
 - 46% were at least 40 years old
 - ; 30% Rastafarian
 - ; 74% completed at most primary school
 - ; 62% seasonal workers
 - ; 83% possession of drugs offense






Relationship with economic indicators

- 1998-2008 GRENDIN Statistical Indicators
- Age- adjusted rates of drug arrests
- ¿ Economic indicators inflation, foreign investment, and GDP





Economic Indicator Results

	Inflation	Foreign	GDP	Import of	GDP
		Investment		Goods	Growth
15- 19 years	39	45	17	15	.07
20 – 24 years	.43	.65	.71	81	.20
25 - 29 years	18	05	.24	76	.52
30 – 34 years	23	.18	.11	33	.17
35 – 39 years	.57	27	.30	.09	33
40+ years	.53	.68	.70	09	.61

Increase of Arrest Trends

- 15-19 y/o: decrease in foreign investment
- 20-29 y/o: decrease in import of goods
- 35-39 y/o: decrease in GDP
- ¿ 40+ y/o: increase in foreign investment & GDP


Suggested Implications

- 15-19:
 - ; unskilled,
 - i minimal qualifications,
 - trying to enter into a competitive labor market
- 20-29:
 - **Experimentation**
 - ¿ Limited external stimuli
- 35-39:
 - ¡ Job loss due to economic conditions
- 40+:
 - ; Forced out of the labor market

Impact of VAT on Alcohol Consumption

Objectives

¿ Evaluated how drinking patterns change with the increased cost of alcohol.







Results

- VAT had a minimal effect on purchasing or consumption
 - 60% no change in quality or quantity.
- Alcohol consumption was regarded as personally important for 11 of the 30 men
- ; 90% important activity for men in Grenada
- Drinking is a stress reliever and form of relaxation




GSHS Data




GSHS

- 1,542 Secondary students in Grenada
- Ages 11-16 years of age
- Questions:
 - Health
 - Drug Use
 - : Alcohol use
 - Sexual intercourse
 - ; Tobacco
 - **Nutrition**
 - Physical Activity
 - Family
 - Health Risk Behaviors (i.e., violence)





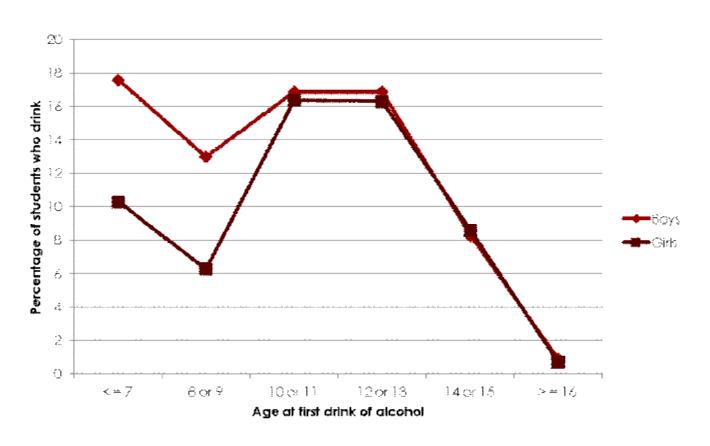
Parental Association on First Drink



- Objective:
 - Assess parental involved and the age at first drink among Grenadian adolescents
- ; Parental Involvement
 - ; Parent understands them
 - ; Parent checks their homework
 - ¡ Parent knows what they are doing



Parental Association: Results






- Adolescents who perceive minimal parental involvement are taking their first drink earlier
- Gender does make a difference
 - ¡ Majority of girls who feel their parents do not understand their troubles take their first drink during adolescents at an earlier age





- Objective: Assess the alcohol drinking habits of secondary students in Grenada with particular interest of alcohol advertising viewership.
 - ¿ Evaluate the prevalence of alcohol use in secondary students
 - Determine the correlation of exposure to alcohol advertisements with current alcohol use,





Results

nographic	Current Alcohol Use (M)	Drankenmes (94)	Problem Drinking (%)	i'erroption of Orinking (%)	Cursent Aicohoi Use (%)	Orunkemess (%;)	Problem Drinking (%)	Perceptio of Drinks: (%)
(Ammin)		<u>*</u>	.286			Fe	maie	*************************************
1-12	31.6	23. 1	18.5	76.3	29.9	188.5	14.3	77.1
1.14	44.0	34.7	12.9	74.4	37.9	182	\$1.X	68.2
3-16	67.2	45.7	29.7	74.9	54.0	34,1	19.4	72.3
***************************************	52.2	38.7	23,4	74.8	41.6	23.3	14.3	70.8




Method	late.te	Ferender	Total Percont
I did not drink sleehel during the past 30 days	46.2%	58.2%	52,9%.
I bought it in a store, shop, or Iron a street vendor	1-4.3754	Ø. ∓ %	10.0%
I gave someone size money to buy it for me:	6.5%	2.5%	4.3%
I got it from my litends	1.3.25%)	1.61.Z7%	1 1£?94;
I get H from horos	8.2%	15.0%	i Zlipa,
} strife it	0.7%	9.7%	Q.79%.
i maxix it myskii	2.9%	2.9%;	1.67%
y West 14 express outsmort meets.	7.3%	5.17%	6.3%
Te-()	100.0%	100,0%	100.0%



Variable	Variable Description	Overall Prevalence (%)
Current Alcohoî Use	Students who consumed at least 1 alcoholic beverage in the past 30 days	98.5
Drunkennesa	Students who drank so much alcohol that they left really dronk at least once during their life	30.5
erenessus in initialists	Students who had a hangover, felt sick, got into trouble with family/friends, reissed school, or got into a light at least once as a result of consuming alcohol	**************************************
Perruption of Alcohol	Students who believe the consumption of more than 2 alcoholic beverages on a single occasion may not be harmful to one's health	726



- Existing data is limited
- Would like
 - ¡ Objectives of the various agencies
 - ¡ Develop a plan of data to collect







- Respond to the needs of the Drug Secretariat
- Royal Grenadian Police Force
 - ; Crime Mapping Database
 - **Excel tutorials**
 - ; GIS



Questions?

