— 1st, 2nd and 3rd Rounds -

Current Status

May 2006



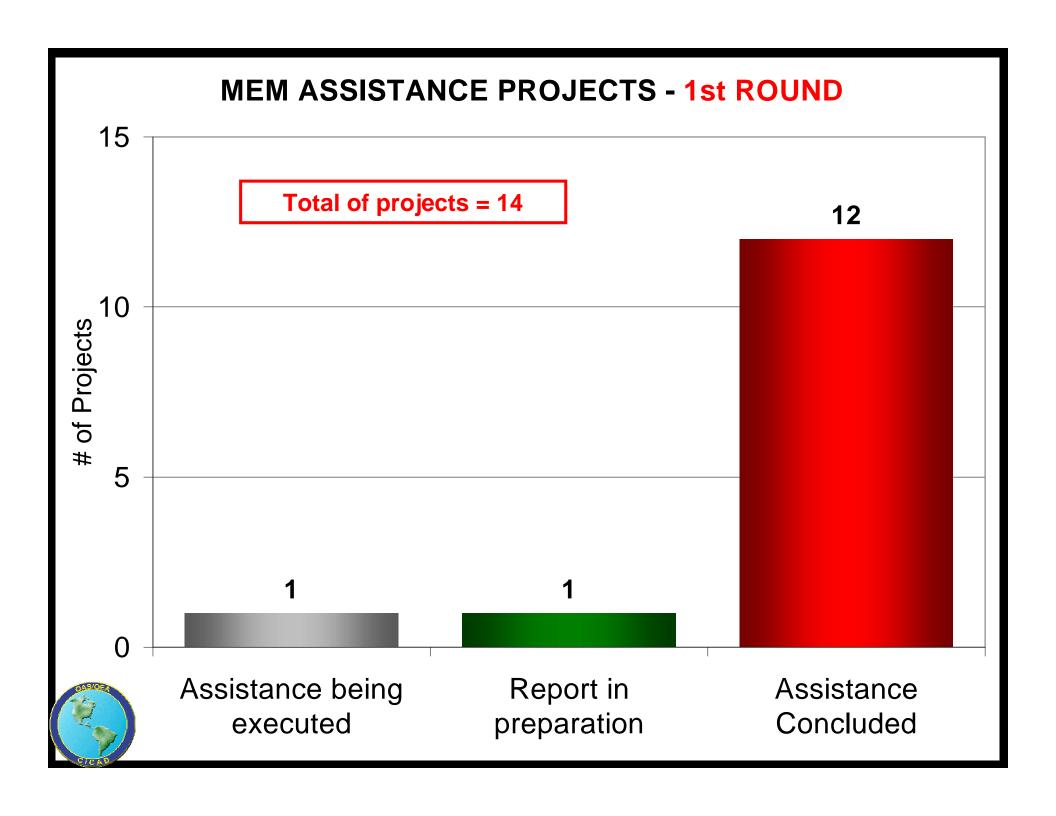


- 1st Round -

Current Status

MEM Projects – 1st Round # of Projects

Thematic Area	# of P	rojects
Statistics on consumption	1	0
Prevention and Treatment		4
TOTAL 1st Round: 14 P	rojects	0.500





— 2nd Round —

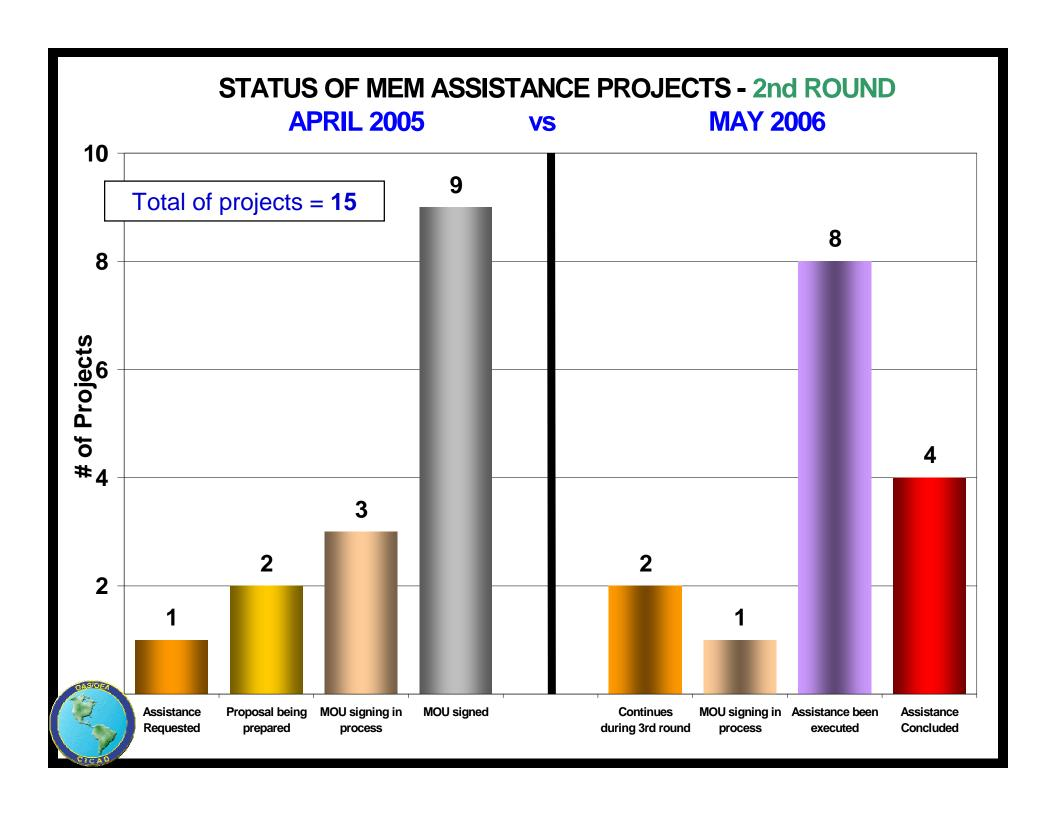
Current Status

MEM Projects 2nd Round # of Projects

Thematic Area	# of Projects
Statistics on consumption	5
Prevention and Treatment	5
Control of Chemical / Pharm. Prod.	1
Drug Trafficking	1
Information Systems	2
Control of Firearms	1
National Plans	1

TOTAL 2nd Round: 16 Projects





MEM Projects - 2nd Round Projects with Assistance CONCLUDED



Thematic Area	Country	
Information	Barbados	
	\$53 K	
Systems	Argentina	
	\$40 K	
Statistics on consumption	Peru - \$90 K	
National Plans	Argentina	
National Flans	\$15 K	

MEM Projects - 2nd Round Projects BEING EXECUTED

Thematic Area	Country
Statistics on consumption	Antigua and Barbuda - \$ 20 K Belize - \$50 K Nicaragua - \$82 K
Prevention	Colombia - \$80 K Grenada
Drug Trafficking	Suriname - \$12.5 K
Control of Chemical / Pharm. Prod.	Ecuador - \$54 K
Control of Firearms	Costa Rica - \$50 K

MEM Projects - 2nd Round Projects with MOU SIGNING IN PROCESS



Thematic Area	Country	
Prevention	Brazil \$174 K	

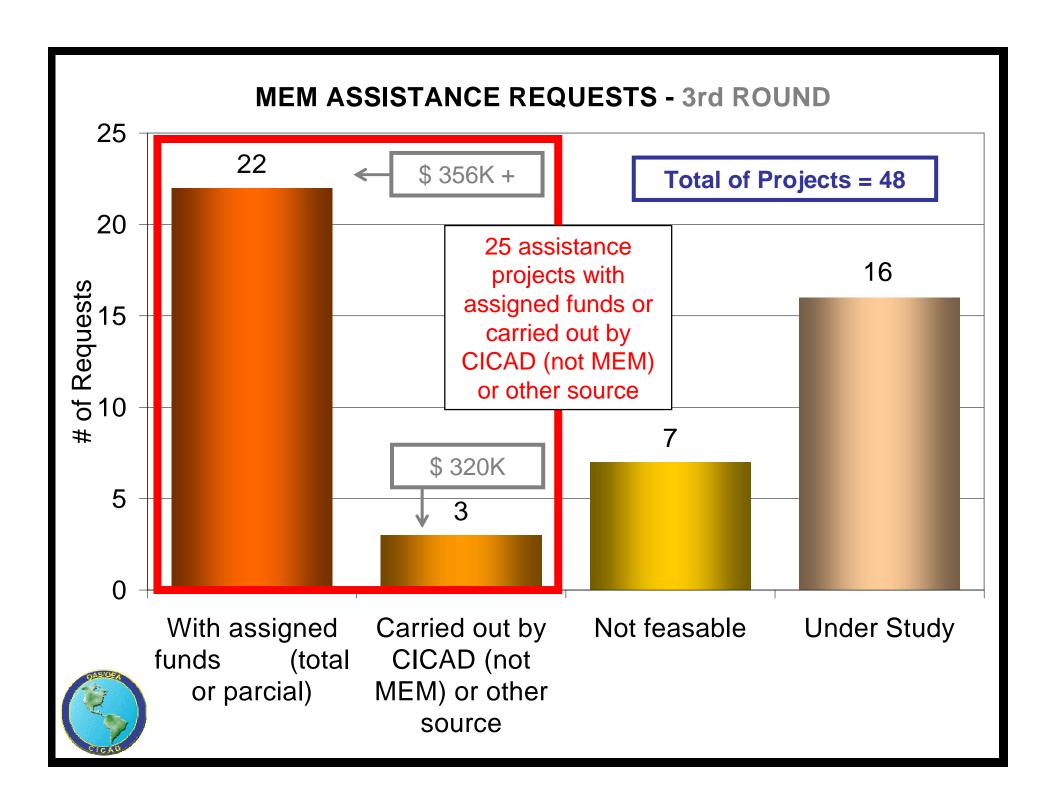
Projects CONTINUING during 3rd Round

Thematic Area	Country
Prevention	Haiti - \$20 K Saint Lucia - \$55 K



— 3rd Round —

Current Status



of MEM Assistance Requests — 3rd. Round —

Thematic Area	# de Projects
OID	16
Demand Reduction	17
Supply Reduction	7
Money Laundering	
Institutional Building	2
Law Enforcement	2

TOTAL: 48 Requests

